INVESTIGATION ON EFFECT OF CSR ON PERFORMANCE QUALITY: A CASE STUDY OF EFFAT UNIVERSITY, JEDDAH, KINGDOM OF SAUDI ARABIA PJAEE, 18 (15) (2021)

# PalArch's Journal of Archaeology of Egypt / Egyptology

# INVESTIGATION ON EFFECT OF CSR ON PERFORMANCE QUALITY: A CASE STUDY OF EFFAT UNIVERSITY, JEDDAH, KINGDOM OF SAUDI ARABIA

Duaa Mujalli<sup>1</sup>, Ahmed Attia<sup>2</sup>

<sup>1,2</sup> College of Business, Effat University, Qasr Khuzam St., Kilo. 2, Old Mecca Road. P.O.BOX

34689, Jeddah 21478, Saudi Arabia

Email: <sup>1</sup>damujali@effatuniversity.edu.sa, <sup>2</sup>ahattia@effatuniversity.edu.sa

Duaa Mujalli, Ahmed Attia. Investigation on Effect of Csr On Performance Quality: A Case Study of Effat University, Jeddah, Kingdom of Saudi Arabia -- Palarch's Journal of Archaeology of Egypt/Egyptology 18(15), 133-139. ISSN 1567-214x

Keywords: Corporate Social Responsibility; Internal Quality Performance; External Quality Performance; Students

#### ABSTRACT

This study aimed to determine the relationship between corporate social responsibility (CSR), internal quality performance (IQP) which was operational performance and external quality performance (EQP) which was organizational performance of EFFAT University in Jeddah, Saudi Arabia. This study had used mixed method and tools had been used to gather data. The primary data was collected through interview and questionnaire the secondary data was collected through previous study, technical journals, newspapers, books, research publication and report. The interview was semi-structured to gain feedback and comments on the study findings. The sample size were 150 employees which selected through simple random sampling. Furthermore, the study was used SPSS program to analyse the data. The result indicated that there was positive relationship between CSR and internal quality performance (IQP). Besides, there also positive relationship between CSR and EQP and between internal quality performance and external quality performance.

#### **INTRODUCTION**

Quality management is considered as a one of the operations management disciplines and responsibilities. Although, operations management plays a main role in managing the organizational performance. The organization have provided less attention in being socially responsible within its operation management through managing their operation management through managing their operation management through managing their operation and impact on the public health, safety and environment [1].

The corporate social responsibility (CSR) become common in the 1960s which had been narrowly construed and used indiscriminately to cover legal and moral responsibilities [2]. CSR is form of corporate self-regulation integrated into a business model [3]. Corporate social responsibility has been categorized into three areas such as economics, social and environmental [4]. The organizations have played a exclusive and fundamental economic function in society, actively provide in goods and services distribution and generation of wealth and employment [5]. CSR is defined as measurement, identification, monitoring and reporting of the social and economic effects of an organization on the society [2]. However, there is no definition of CSR and changing over time [6,7]. Companies have a variety of underlying factors that influence their engagement in corporate social responsibility [8].

In Saudi Arabia, CSR is a newly arrived concept for business culture and considered as infancy [9]. In addition, CSR becomes an issue of concern for most companies and consequence of the Saudi government encouragement to the companies become more socially responsible. The companies in Saudi companies are socially responsible by nature driven by Islamic beliefs without strategic framework.

The CSR values are existing in the Islamic religion values and their values go hand by hand with each other [9]. CSR literature has examined the correlation between religiosity and CSR which suggesting that religiosity influences individual preferences, managerial attitudes and decision-making [10]. An instance of Islamic values that is similar to CSR which Muslims are required to be responsible human being toward their life and world.

This study aimed to determine the relationship between corporate social responsibility (CSR), internal quality performance (IQP) which was operational performance and external quality performance (EQP) which was organizational performance of EFFAT University in Jeddah, Saudi Arabia.

# METHODOLOGY

In general, the study aimed to determine effect of CSR toward quality performance in higher educational institutions and EFFAT University was selected for this study. There were three hypotheses based on study mentioned in the literature.

The first hypothesis assumed there was positive relationship between CSR and internal quality performance in EFFAT University. This study was determined internal quality performance of EFFAT University was affected by adopted and practiced CSR in terms of five dimensions such as education improvement, safety and health care in the community, environmental excellence resource conservation and community services. In addition, internal quality performance such as defect rates, reprocessing rate, productivity rate, cost rate, scrap rate and another metric.

Furthermore, second hypothesis proposed that there was positive relationship between CSR and external quality performance in EFFAT University. This study was determined external quality performance of EFFAT University was affected by adopted and practiced CSR in term of CSR. External quality performance was measured by customers satisfaction, profitability, competitive market position and share.

The third hypothesis proposed that there was positive relationship between internal and external quality performance in higher education institution and EFFAT University. Furthermore, this study was determined the result of internal quality management practices such as defect rates, rework rate, productivity rate and other internal quality performance metrics affected external quality performance of EFFAT University such as customer satisfactions, competitive position in higher education sector, its reputations, demand from external stakeholders and profitability.

There were three basic methods or approaches such as qualitative, quantitative and mixed. This study used a mixed method which consisted qualitative and quantitative research methods. This mixed method had been used to collect and analyse the data, test the samples and hypotheses.

This study used mixed method which to differentiate quantitative and qualitative tools. For the qualitative method, literature review and in-depth interview tools had been used while qualitative method had used questionnaire tool. The primary data was collected through interview and questionnaire. Meanwhile, secondary data was collected through previous study, technical journals, newspapers, books, research publication and report. The interview was semi-structured to gain feedback and comments on the study findings.

The population was employees of EFFAT University with total population of 300 employees. The sample size were 150 employees which selected through simple random sampling. The data was analysed with SPSS program.

#### **RESULT AND DISCUSSION**

The coefficient of alpha had ranges in value from 0 to 0 and acceptable reliability coefficient was 0.65. In Table 1, CSR had acceptable level of reliability (Cronbach's alpha>0.65).

**Table 1.** Reliability Test For CSR

Variable	Cronbach's alpha
CSR	0.874

In Table 2, internal quality performance (IQP) had good level of reliability (Cronbach's alpha > 0.8).

 Table 2. Reliability Test For Internal Quality Performance (IQP)

Variable	Cronbach's alpha
Internal quality performance	0.893

In Table 3, external quality performance (EQP) had good level of reliability (Cronbach's alpha >0.9).

Table 3. Reliability Test For EQP

Variable	Cronbach's alpha
External quality performance (EQP)	0.893

Overall, all variables had Cronbach's alpha score more than 0.65 which meant the reliability was high.

In Figure 1, there were 34% of the respondents felt neutral and 4% of the respondents felt strongly agree on corporate social responsibility. Meanwhile, 11% of the respondents agreed and 39% of the respondents disagreed on corporate social responsibility.

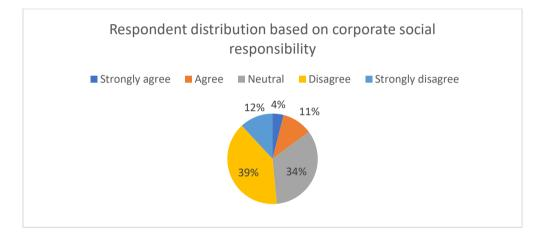


Figure 1. Respondent Distribution Based On Corporate Social Responsibility.

In Figure 2, 48% of the respondents felt neutral and 18% of the respondents disagreed on internal quality performance. In addition, 10% of the respondents were strongly disagreed and 20% of the respondents agreed on internal quality performance.

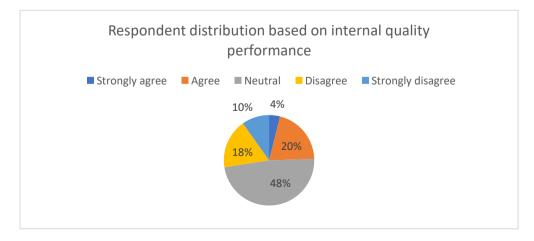
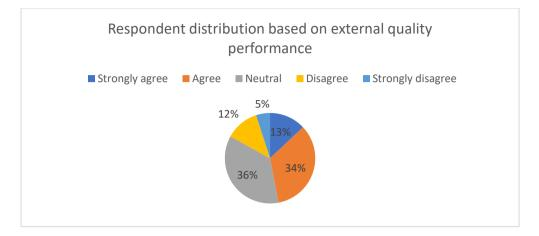


Figure 2. Respondent Distribution Based On Internal Quality Performance.

In Figure 3, 5% of the respondents were strongly disagreed and 12% of the respondents disagreed on external quality performance. In addition, 36% of the respondents felt neutral and 34% of the respondents agreed and 13% of the respondents were strongly agreed on external quality performance.



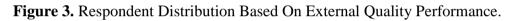


Table 4 represented correlation matrix between variables and Pearson's correlation values. There was correlation between variable CSR and IQP, CSR and EQP and IQP and EQP were 0.707, 1.000, 0.761. These results showed significant positive correlation between the variables.

		CSR	IQP	EQP
CSR	Pearson	1	0.707*	0.635*
	correlation		*	*
	Sig. (2-		0.000	0.000
	tailed)			
	Ν	70	70	70
IQP	Pearson	0.707*	1	0.761*
	correlation	*		*
	Sig. (2-	0.000		0.000
	tailed)			
	Ν	70	70	70
EQP	Pearson	0.635*	0.761*	1
	correlation	*	*	
	Sig. (2-	0.000	0.000	
	tailed)			
	Ν	70	70	70

Table 4. Correlation Matrix For Variables Under Study

A simple linear model is fitted between CSR as independent variable and internal quality performance as dependent variable. In Table 5, the analysis found model coefficient of determination (R square) equal 50% which meant model explained 50% of the variance in internal quality performance or that 50% of the variation in the latter variable had explained due to variation in

CSR. In addition, overall statistical significance of the model revealed model was significant with p-value=0.000<0.005.

#### Table 5. Model Summary

Variable	$\mathbf{R}^2$	Beta coefficient	Significant
CSR	0.500	0.707	0.000

**Dependent variable:** IQP  $P^2 = 500$ 

 $R^2 = 50\%$ 

For second hypothesis, a simple linear model is fitted between CSR as independent variable and external quality performance as dependent variable. In Table 6, the result found model coefficient of determination (R square) equals 40% which meant model explained 40% of the variance in external quality performance or that 40% of the variation in the latter variable had explained due to variation in CSR. In addition, overall statistical significance of the model revealed that model was significant with p-value=0.000.

#### Table 6. Model Summary

Variable	$\mathbb{R}^2$	Beta coefficient	Significant
CSR	0.403	0.635	0.000

# **Dependent variable:** EQP

 $R^2 = 40\%$ 

In Table 7, a simple linear model is fitted between internal quality performance as independent variable and external quality performance as dependent variable. The result found model coefficient of determination (R square) equal to 58% which meant model explained 58% of the variance in external quality performance or that 58% of the variation in latter variable had explained due to variation in internal quality performance. Overall statistical significance of model revealed that model was significant with p-value= 0.000.

#### Table 7. Model Summary

Variable	$\mathbf{R}^2$	Beta coefficient	Significant
IQP	0.580	0.761	0.000

# CONCLUSION

In conclusion, there was positive relationship between CSR and internal quality performance, CSR and external quality performance, internal quality performance and external quality performance. The study is recommended the EFFAT University quality assurance to practice CSR into its upcoming goals for better quality performance internally and externally.

#### REFERENCES

- Parast, M.M. and Adams, S.G. 2012. Corporate social responsibility, benchmarking, and organizational performance in the petroleum industry: a quality management perspective. *International Journal of Production Economics*, 139,2, 447-458.
- Oyewumi, O.R., Ogunmeru, O.A. and Oboh, C. S. 2018. Investment in corporate social responsibility, disclosure practices, and financial performance of banks in Nigeria. *Future Business Journal*, 4,2918, 195-205.
- Fontaine, M. 2013. Corporate social responsibility and sustainability: the new bottom line? *International Journal of Business and Social Science*, 4,4.
- Jankalova, M. 2016. Approaches to the evaluation of corporate social responsibility. *Procedia Economics and Finance*, 39, 2016, 580-587.
- Martínez, J.B., Fernández, M.L. and Fernández, P. M.R. 2016. Corporate social responsibility: evolution through institutional and stakeholder perspectives. *European Journal of Management and Business Economics*, 25,2016, 8-14.
- Al Sabban, N., Al Sabban, Y. and Rahatullah, M. K. 2014. Exploring corporate social responsibility policies in family-owned businesses of Saudi Arabia. *International Journal of Research Studies in Management*, 3,2,51-58.
- Frolova, I. and Lapina, I. 2015. Integration of CSR principles in quality management. *International Journal of Quality and Service Sciences*, 7,2/3, 260-273.
- Jeje, K. 2017. An overview of corporate social responsibility. *The International Journal of Humanities and Social Studies*, 5,7.
- Khan, S.A, Al-Maimani, K.A. and Al-Yafi, W.A. 2013. Exploring corporate social responsibility in Saudi Arabia: the challenges ahead. *Journal of Leadership, Accountability and Ethics*, 10, 3, 65-78.
- Khurshid, M.A., Al-Aali, A., Soliman, A.A. and Amin, S.M. 2014. Developing an Islamic corporate social responsibility model (ICSR). *Competitiveness Review*, 24,4, 258-274.